
# Teaching a Dog to Lay Down Savannah Scripter



#### Table of Contents

Mat	erial	s

Review	3
Steps 1-6	4-9
Conclusion	10
Comprehension Questions	11
Glossary	12
Work Referenced	13
Standards	14
University of Idaho License	15

#### Materials

Materials Needed	Name	Quantities Needed
	Treats	Multiple (for how many times you practice)
	Leash	1 (Optional)


Review

Do not use the phrase "Lay Down" or "Down" until your dog has the motions mastered. Dog may get confused and act

out.



### 1.Make sure your dog knows how to sit before you try to teach it how to lay down.



2.After dog is sitting, put a treat in your hand and make a **fist**. Face your fist upward so your dog can smell the treat.




### 3.After your dog notices the treat, drop your closed fist slowly straight down to the floor.



# 4.Drop your fist until your dog **hunches** over.



5. Drag your fist toward you and keep it on the ground. Your dog should stretch all the way out.



### 6.Once your dog is completely down, **praise** them by cheering, "Yes!" and give them a treat.



## Conclusion Practice makes perfect. Teaching a dog to lay down takes time and a good **attitude**.



# Comprehension Questions:

- What must your dog be able to do before they learn to lay down?
- 2. What should you do when your dog properly lays down?
- 3. What do you believe is the most important step?

## Glossary

**Fist**- When one's hand is closed tightly with fingers curled in.

Hunches- Bent or curled over.

**Stretch**- To extend or contract body parts or objects.

**Praise**- Positive feedback (can be words or physical actions).

**Attitude**- A person's outlook on a certain matter (can be positive or negative).

#### Works Referenced

Aiello, Rachel. Beginning Dog Obedience. 2016

#### Common Core State Standards

RI.3.7 Use information gained from illustrations and the words in a text to demonstrate understanding in the text
RI.3.3 Describe the relationship between a series of historical events, scientific ideas, or concepts, or steps in technical procedures in a text, using language that pertains to time, sequence, and cause/effect This e-book and any prints are released under a <u>CC BY 3.0</u> <u>license</u> by the author.

This means that you are free to share, remix, transform, and build upon this book as long as you give appropriate credit to the original author.

Included works (e.g., images and other media) may have separate licensing requirements, and this release does not supersede or replace those requirements.

This e-book template is provided under a CC BY 3.0 license by the University of Idaho College of Education. If you use, share, remix, or transform this template, you should include this page at the end of your book.